

### **Vocabulary Log**

**Instructions:** Write one vocabulary word in each box. Write the part of speech and definition for each word, and use it in a sentence.

Word: Part of Speech Definition:  Sentence:	Definition:
Word: Part of Speech Definition:  Sentence:	Definition:  Sentence:
Word: Part of Speech Definition:  Sentence:	



#### **Unfamiliar Words to Familiar Words**

**Instructions:** As you read, write unfamiliar words from the text, the context and a possible definition of each word in the left column. After you read, check the definition in the glossary or a dictionary, then write the correct definition and an example sentence in the right column.

#### **Unfamiliar Words**

#### **Familiar Words**

Unfamiliar Word:  Context: What It Might Mean:	
Unfamiliar Word:  Context: What It Might Mean:	
Unfamiliar Word:  Context: What It Might Mean:	
Unfamiliar Word:  Context: What It Might Mean:	
Unfamiliar Word:  Context: What It Might Mean:	Example Sentence:



### **Cause and Effect**

**Instructions:** Write cause-and-effect relationships about the events in the book.

Cause	Effect
Cause	Effect
Cause	Effect

Name _		
$\sim \sim$		
INGILIC _		



### **Important Facts**

**Instructions:** Record details about each heading. Include information from the maps, photographs, and captions. Record additional details about the country under General Information.

Important Facts About
By
Location
People
Land
History
General Information



### **Main Idea and Details**

**Instructions:** Write the name of the country you read about at the top of the page. Then, write the names of five different sections from the book and the main idea of each section. Record three details that support each main idea.

#### **Country:**

Section:
Main Idea:
Detail:
Detail:
Detail:
Section:
Main Idea:
Detail:
Detail:
Detail:
Section:
Main Idea:
Detail:
Detail:
Detail:
Section:
Main Idea:
Detail:
Detail:
Detail:
Section:
Main Idea:
Detail:
Detail:
Detail:



## Three Columns

Instructions: Write three headings at the top of the chart. Write details that support the headings in each column.

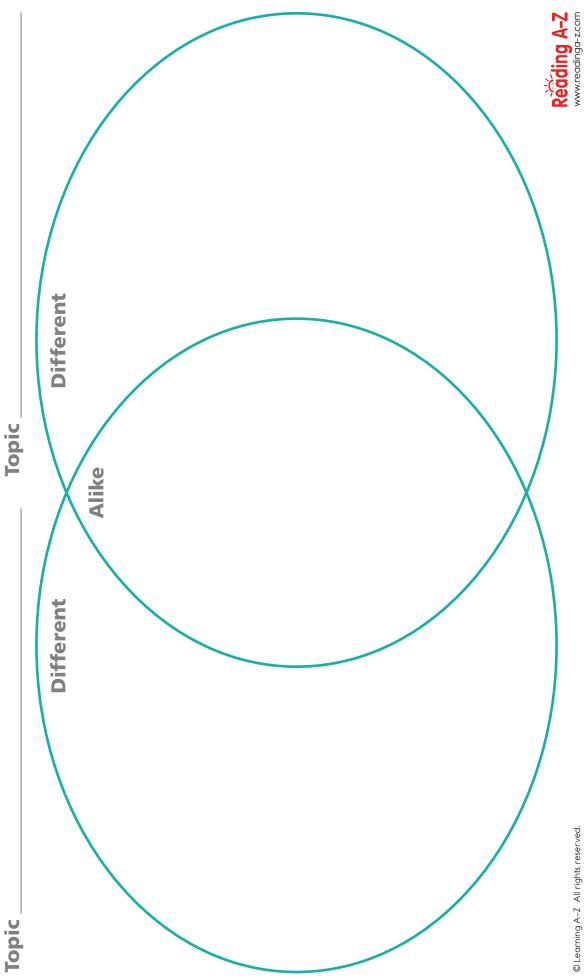
	Reading A-Z	www.readinga-z.com
	Č	
	*	
		ghts reserved.
	*	Learning A–Z All rights reserved.

© Learning A-Z All rights reserved.



## Venn Diagram

**Instructions:** Choose two elements of a country or two countries to compare, and write them on the lines. Record details that show similarities in the middle section and details that show differences in the outer sections.

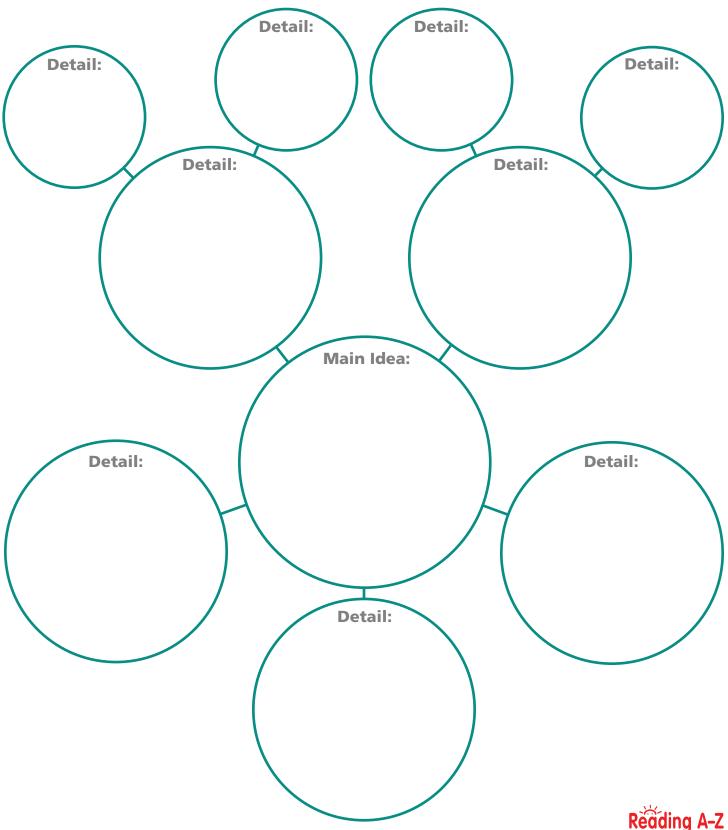


Name	





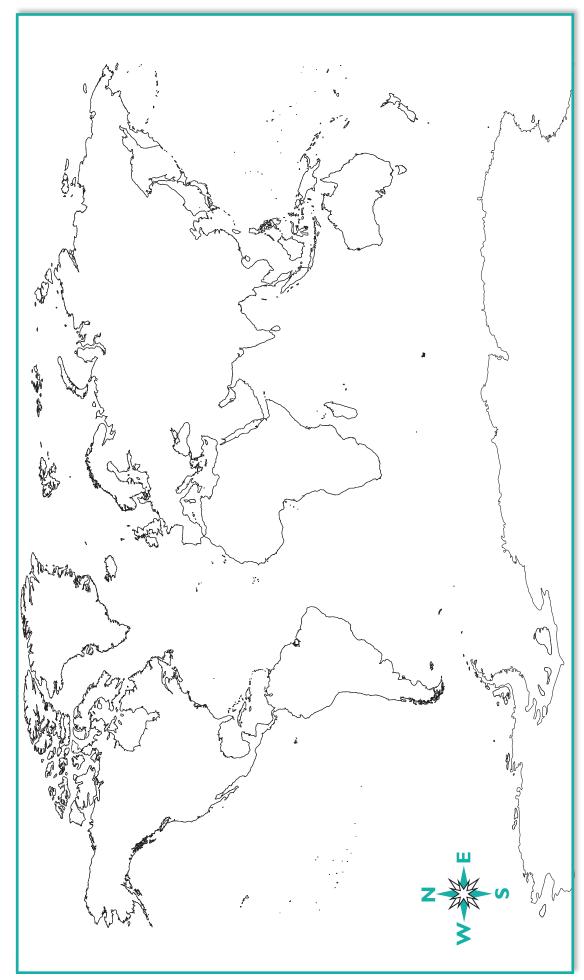
**Instructions:** Write a main idea from the book in the middle circle. Record details that tell more about that main idea in the smaller circles. Sometimes one detail has several associated details. Write those in the smallest circles.





## World Map

Instructions: Locate and label each country you read about and other important features on the map.



### Name



### Summary

Instructions: Write the section headings from the book and details that support that heading in each box. Then, write a summary of the book on the lines at the bottom of the page.

Section:	Section:
Details:	Details:
Section:	Section:
Details:	Details:



My Summary:

Name _		
$\sim \sim$		
INGILIC _		



### **Know and Learn**

**Instructions:** Before you read, write what you know about the topic and what you would like to know in the top two boxes. After you read, write what you learned and what you still want to know about the topic in the bottom two boxes.

Before Reading		
<b>K:</b> What Do I <b>K</b> now?		
W: What Do I Want to Know?		
After Peading		
After Reading		
L: What Did I Learn?		
L: What Did I Learn?		
L: What Did I Learn?		
L: What Did I Learn?		
<b>L:</b> What Did I <b>L</b> earn?		

### Name

### A COUNTY AND A COU

# Research Questions

**Instructions:** Decide on a topic to research that relates to the country you read about. Think of questions you have about your topic. Write the answers you find and where you found those answers.

	Ĺ	j
ı	Ė	É
	2	2
	C	5
ı	F	

Reference(s) I used to find my answers:		
Answers I found during my research:		
Questions I have about my topic:		

Name	
1 <b>1</b> 01110	



### **Flags**

<b>Instructions:</b> Draw a country's flag in the box. On the lines below, write about what each of the details on the flag symbolize.						